

INTRA ACP - PACIFIC AGRICULTURAL POLICY PROJECT STEERING COMMITTEE WORKSHOP

Statistics & Economics

Highlights

29 JUNE - 1 JULY · 2015 · SOFITEL RESORT · NADI · FIJI











Highlight some key initiatives

Get endorsement for proposed activities

 Comments on timing of regional workshop











- Regional Agriculture Statistics Strategy
- Capacity building
- AgINTEL
- Factsheets and NMDIs
- Pacific CBA initiative



Do we need something specific for the Pacific? (esp, smaller islands?)









Capacity Building




CSEntry CSPro Data Entry

US Census Bureau - May 13, 2015 - 🚺 PEGI 3 Productivity



O This app is compatible with all of your devices.

**** (262)



8+1 +40 Recommend this on Google

0.1W	124 0.11	2 * O 2 ###	00 ete	1 P 0 10
Sinch (M) (and a contained)	👷 brigen (HP) (Jarregen Ganet Honorens) 🛛 🚺 🗍	Straje (HP) Bangle Gentlemoint 🛛 🖸 👘	Sangta CHPI (Surgen Guestionnen) 🔯 1	Since (Alt Same Genterman)
An true Annual Annua	De De	N Age Age Age and the set of an optic of the set of a set of the set of t	G Languages Spatian ✓ Basis adde tilde languages and tilde languages Marcine adde tilde languages and tilde languages Marcine adde tilde languages and tilde languages Marcine adde tilde languages and tilde languages	Base Contention Main Language Analy Language Adde the to the target part of the transmitter of Analytic target part of the target part of target part
 * . 1 2 3 ° / . 4 5 6 °) * 7 8 9 * 0 4 	Annual Jane Jane Jane Jane Jane Jane Jane Jane	Note Note	Name (Sec) Name (Sec) Name (Sec) Impact (Sec) Name (Sec) Name (Sec) Impact (Sec) Name (Sec) Name (Sec) Impact (Sec) Name (Sec) Name (Sec) Mame (Sec) Name (Sec) Name (Sec)	Name Apple Apple
		4 0 0	4 0 0	4 0 0









Factsheets & NMDIs



National Minimum

Pacific Regional Information System Statistics for Development Secretariat of the Pacific Community

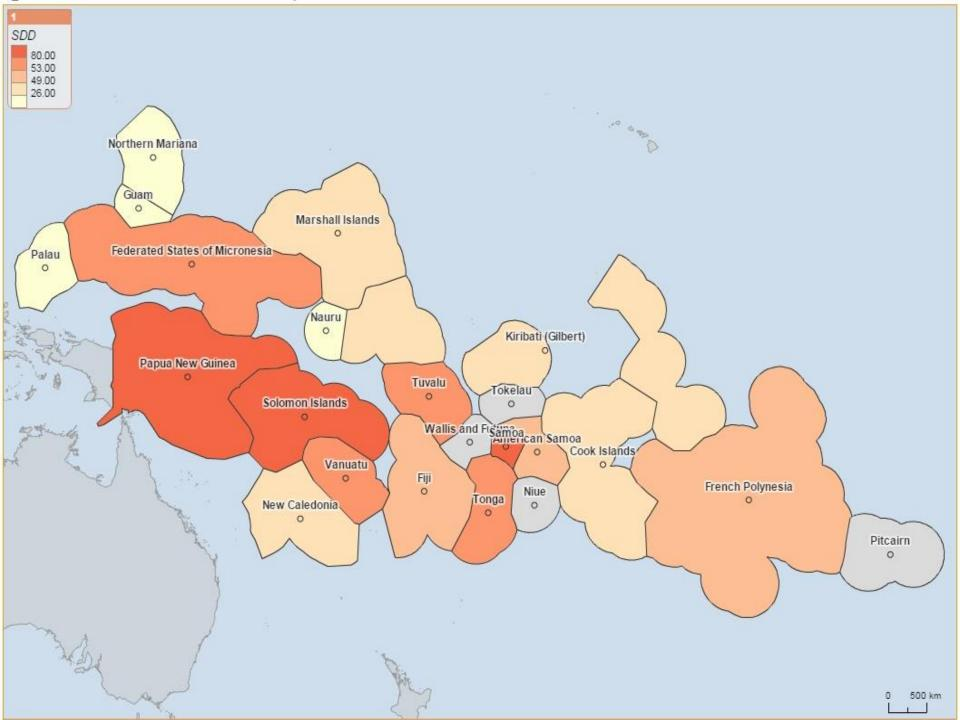
National Economy Indicators

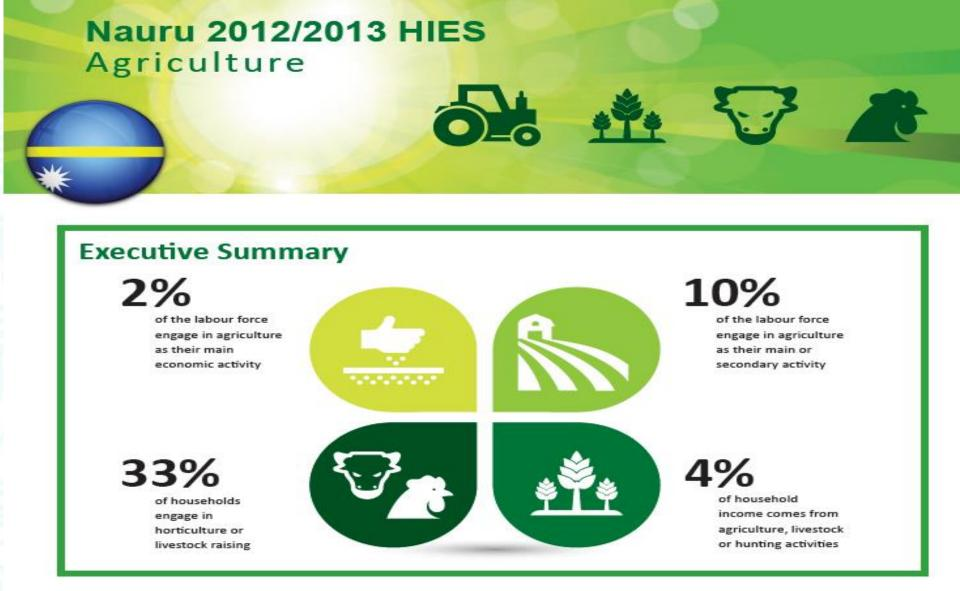
Click Indicator Names for Regional Bar-Chart, and Click Country Values for gender disaggregations and time-series



Indicator	Cooks	FSM	Fiji	Kiribati	RMI	Nauru	Niue	Palau	PNG	Samoa	Solomons	Tokelau	Tonga	Tuvalu	Vanuatu
Ag/For Exports % Total AF-NE-2.1	43 2008	51 2009	49 2010	86 2011			0 2008	0 2010-11	52 2002	32 2011	84 2011		25 2010	19 2007	86 2010
Ag/For Imports % Total AF-NE-2.2	37 2008	32 2011	22 2010	48 2011			25 2008	25 2010-11		60 2010	18 2011		28 2010	55 2007	27 2010
Food CPI (Annual Change-Qrt) AF-NE-2.3	3.3 2012	1.7 2010	4.8 2012	0.3 2011	31.3 2008	0.6 2011	2.4 2012	5.3 2012	7.3 2011	8.8 2012	6.4 2012		1.1 2012	3.4 2011	2.8 2012







Introduction

This factsheet provides a summary of information addressing the agriculture sector which was collected from the 2012/2013 Nauru Household Income and Expenditure Survey (HIES). A range of information will be provided through this factsheet looking at the participation of workers and households in

Labour and household participation in agricultural activities









Pacific-Cost Benefit Analysis

- SPC, UNDP, GIZ, USP
- Training 108 participants in Samoa, Vanuatu and Fiji
- 10 unit, level 300 undergraduate course at USP + USP Centre for Vocational and Continuing Education











Endorsement of activities

 Timing of regional workshop on agricultural statistics?









VINAKA!